

# COVID-19 Update

# New cases continue to accelerate in the US

#### Overall

Global cases are now around 10,000,000 and the number of deaths has sadly increased to 500,000. It is clear to us that the spreading of the virus is not slowing down because it is now summer.

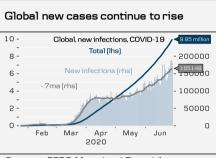
We continue to be concerned about the development in many US states. As is *shown by this paper*, health concerns are a more important driver for private consumption than lockdowns. That COVID-19 is not under control in the US and that the reopening in some states is now on pause means that we may see a setback in the US consumption rebound we have seen so far. We still believe there is a rising risk that several US states could be forced to take new lockdown measures eventually, particularly if the pressure on hospitals rises significantly over coming weeks.

The small outbreaks/'second waves' in countries such as Israel, Iran and Turkey are good reminders that even if the situation seems under control, the virus may re-emerge if countries lower their guard too much and local measures may be necessary. Europe continues to improve despite small outbreaks, as authorities seem able to contain them so far. The same goes for China, with the small outbreaks in or near Beijing.

#### Details

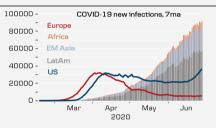
#### US

- New cases per day (one-week average) reached a new high of nearly 36,500 yesterday.
- Tom Frieden, former director of the Centers for Disease Control (CDC), warned
  that the virus surge is likely to continue for weeks and that many states have
  reopened too quickly.
- On Sunday, the US health secretary warned that the 'window is closing' for the
  US to halt the virus spreading. However, Vice-President Mike Pence said that 'we
  are in a much better place to respond to these outbreaks' and 'we have also expanded
  our healthcare capacity across the country'.
- A CBS poll released on Sunday shows 62% of Americans think the handling of COVID-19 is 'going badly', up from 57% in early June. In our view, this is probably also reflected in Donald Trump's approval rating, which is trending down right now.
- The number of US deaths has yet to spike but, unfortunately, we expect it to climb eventually, as there is a lag between the virus emerging and people dying. Sadly, we have already seen this playing out in Arizona, with new deaths reaching a new record high. That said, many of the newer cases are among younger people, who tend to suffer less from the virus.
- The US reopening in some states has paused and other states may follow suit. Texas
  governor Gregg Abbott announced on Friday that bars will be closed again, restaurants
  will be cut to half capacity and public gatherings will be limited to 100 people and he
  urged residents to wear facemasks. He also warned that 'further preventive action' may
  be needed.



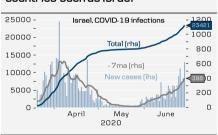
Sources: ECDC, Macrobond Financial

# In particular, US and emerging markets look grim



Sources: ECDC, Macrobond Financial

# Second waves are emerging in countries such as Israel



Sources: ECDC, Macrobond Financial

Senior Analyst Mikael Olai Milhøj +45 45 12 76 07 milh@danskebank.dk



- One month after Trump ordered the reopening of churches these have become the centre of attention, as many so-called super spreaders (i.e. a few people infecting many others) are participating in services. In Oregon, for example, it is possible to trace 258 cases back to the same church.
- A big problem in many states, besides approaching hospital capacity, is the lack of people to 'track and trace'. Florida, for example, has only 10% of the 15,000 people needed. The lack of 'track and trace' workers may also imply that it will take longer for the economy to be able to reopen, as it will take longer than originally expected to get the virus under control. For more details see Politico.
- White House Press Secretary Kayleigh McEnany said that Trump was joking when he said the US should test less and that Trump has not directed officials to slow down the pace of testing.

#### Europe

Overall, things continue to improve but Europe has been hit by smaller outbreaks. So far, it seems that the authorities are able to contain the outbreaks and there are no clear signs of a big second wave.

#### Nordic countries

- There is not much to report in Denmark and Norway, with new cases moving sideways at low levels.
- Sweden is still looking more fragile, with 1,250 new cases per day on average over the past week. This is partly because of more testing but we plan to monitor new deaths closely, as the number has stabilised at 25 per day lately.

#### Japan and China

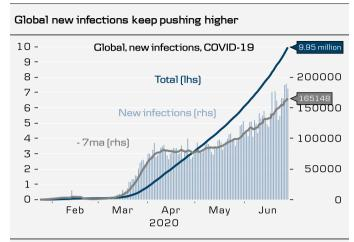
- In Japan, cases in Tokyo rose by 60 on Sunday, the highest increase since Japan started to lift restrictions.
- In China, 12 cases were found around 150km outside Beijing (most linked to the Xinfadi market where the latest Beijing outbreak began). The area is now in strict lockdown.
- China's Global Times has criticised the US for slowing the global economic recovery by its handling of COVID-19.

#### Emerging markets/developing countries

- Israel plans to start tightening restrictions on gatherings, as cases have begun to risen again following the reopening (cases jumped 2.7% on Saturday, the biggest daily increase since April). New cases are now around 400 per day.
- In Mexico, Nayarit's governor Antonio Echevarría García said on Saturday that hospitals are full and funeral services are reaching capacity, which is at odds with what the federal government says. New cases in Mexico have risen above 5,000 per day.
- New cases continue to increase in many emerging market/developing countries such as Brazil, India, South Africa, Indonesia, Nigeria and Mexico.

# Danske Bank

#### Charts

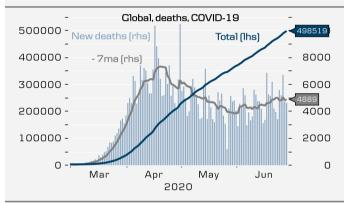


Source: ECDC, Worldometer, John Hopkins University, Danske Bank

#### China: the outbreak looks to be under control 70 -- 70 COVID-19, new infections 60 -- 60 Mainland China 50 -- 50 40 -- 40 30 -- 30 20 -20 10 -10 0 0 -Beijing -10 -- -10 5 9 13 17 21 25 2020 Jun

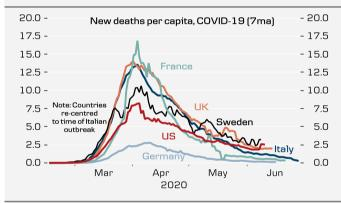
Source: ECDC, Worldometer, John Hopkins University, Danske Bank

#### Global new deaths continue to edge higher, now around 5,000 per day



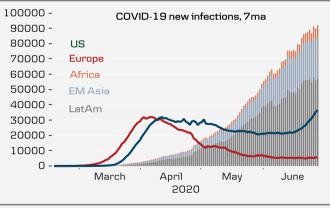
Source: ECDC, Worldometer, John Hopkins University, Danske Bank

# New deaths in developed economies still trending lower



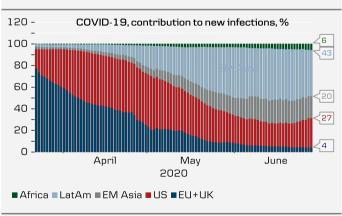
Source: ECDC, Worldometer, John Hopkins University, Danske Bank

#### New infections higher in the US and LatAm. Europe moving sideways at low level still

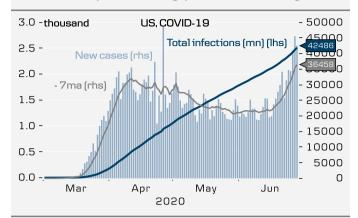


Source: ECDC, Worldometer, John Hopkins University, Danske Bank

#### New US cases now account for more than 25% of total new cases

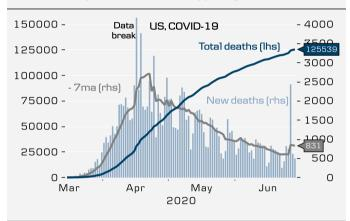


#### US: new cases (1-week average) continue to move higher



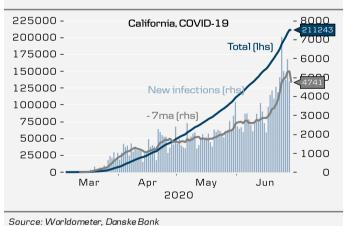
Source: ECDC, Worldometer, John Hopkins University, Danske Bank

#### US: new deaths still not rising but it might come soon given the rise in hospitalisation that is happening

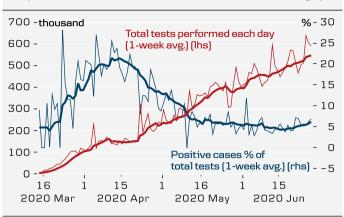


Source: Worldometer, Danske Bank

#### US: California has also seen an acceleration over past week

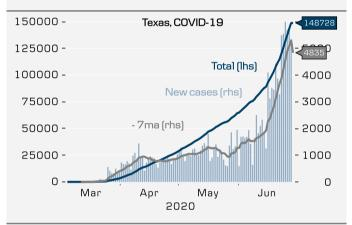


#### US: positive cases as % of total tests seems to be moving up



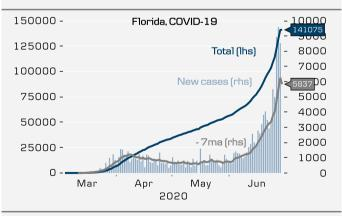
Source: Worldometer Danske Bank

#### US: new infections rising very fast in Texas



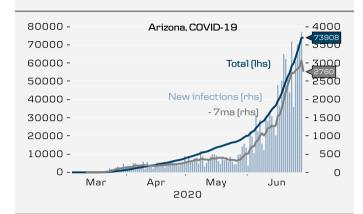
Source: Worldometer, Danske Bank

#### US: new infections in Florida are also increasing rapidly



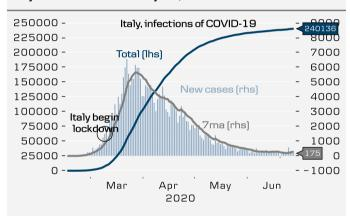
Source: Worldometer, Danske Bank

#### US: Arizona also one of the states with a sharp increase



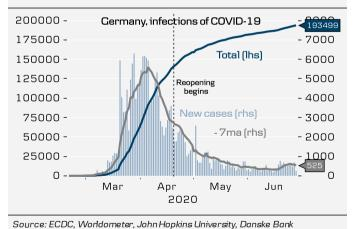
Source: Worldometer, Danske Bank

#### Italy: new infections broadly flat, R around 1

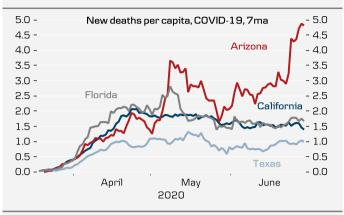


Source: ECDC, Worldometer, John Hopkins University, Danske Bank

#### Germany: new outbreak looks to be under control

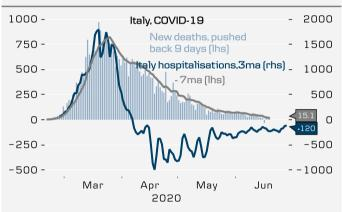


#### US: new deaths moving higher in Arizona, still not rising in the big states, though this might happen soon



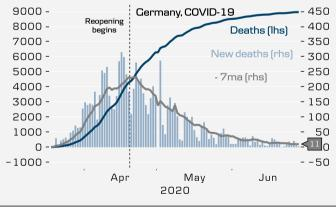
Source: Worldometer, Danske Bank

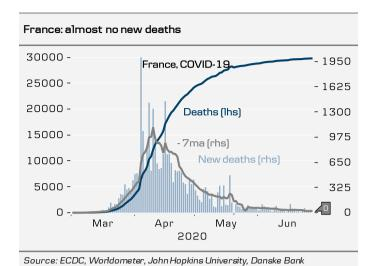
#### Italy: new deaths has reached low level and still fall slightly

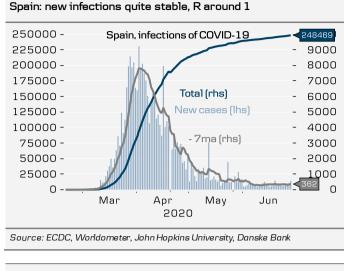


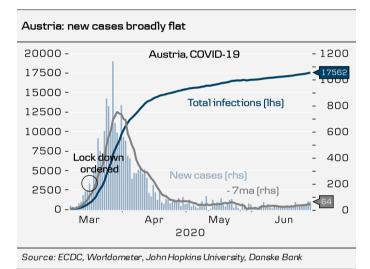
Source: ECDC, Worldometer, John Hopkins University, Danske Bank

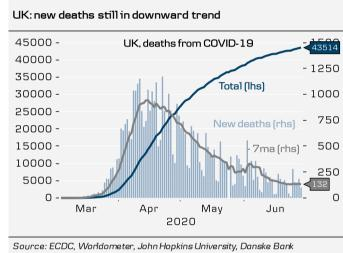
## Germany: new deaths broadly sideways at very low level

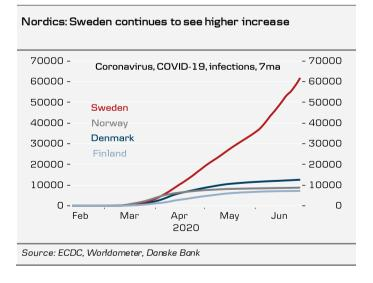


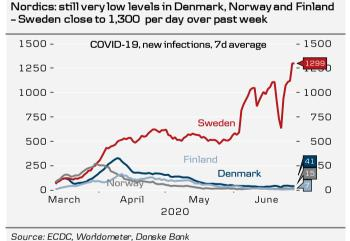




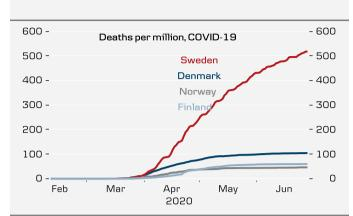






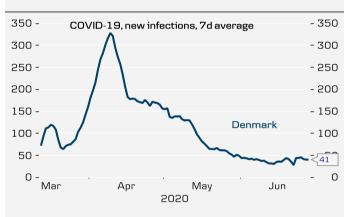


#### Nordics: Sweden still sees death toll climb higher



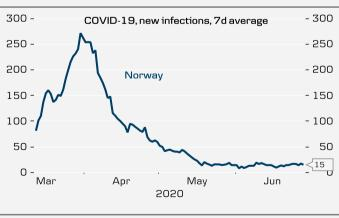
Source: ECDC, Worldometer, Danske Bank

#### Denmark: new infections have stabilised around 40



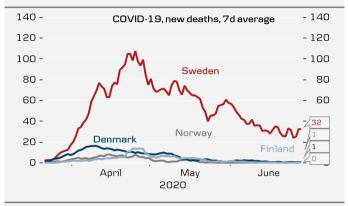
Source: Health authorities, Danske Bank

#### Norway: new infections low, broadly sideways indicating R around 1



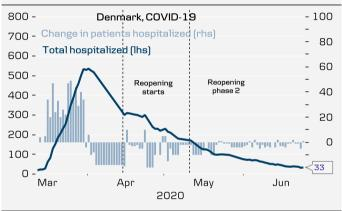
Source: Health authorities, Danske Bank

#### Nordics: very low levels of new deaths in Denmark, Norway and Finland - early signs that new deaths in Sweden have stopped declining



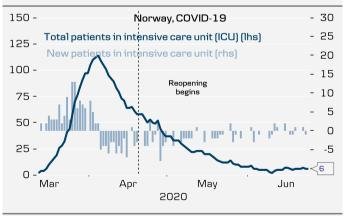
Source: ECDC, Worldometer, Danske Bank

#### Denmark: patients in hospitals still declining



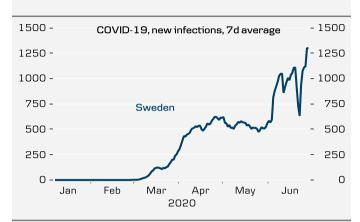
Source: Health authorities, Danske Bank

#### Norway: only few people in ICU, flat development confirms R around 1



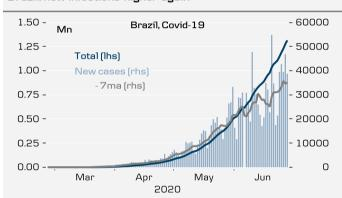
Source: Health authorities, Danske Bank

#### Sweden: new infections has reached nearly 1,300 per day



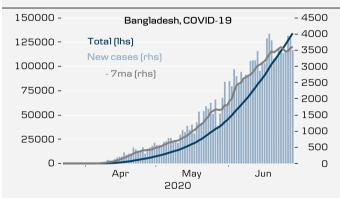
Source: Health authorities Danske Bank

#### Brazil: new infections higher again



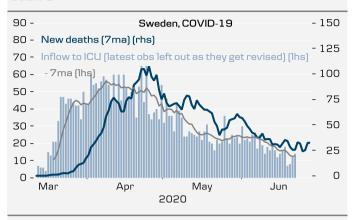
Source: ECDC, Worldometer, John Hopkins University, Danske Bank

#### Bangladesh: new cases keep rising



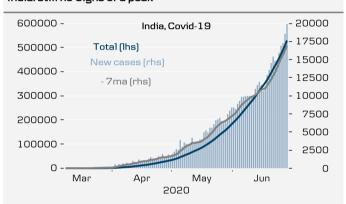
Source: ECDC, Worldometer, John Hopkins University, Danske Bank

#### Sweden: new patients in ICU trending lower, R seems to be below 1



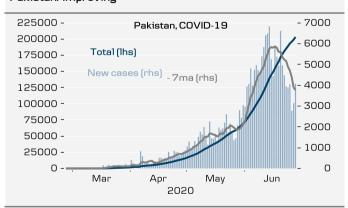
Source: Health authorities Danske Bank

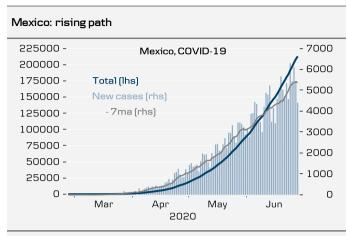
#### India: still no signs of a peak

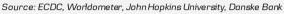


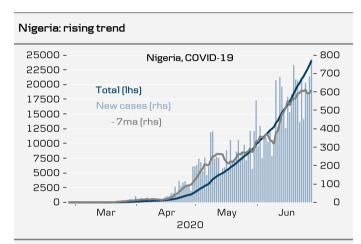
Source: ECDC, Worldometer, John Hopkins University, Danske Bank

### Pakistan: improving

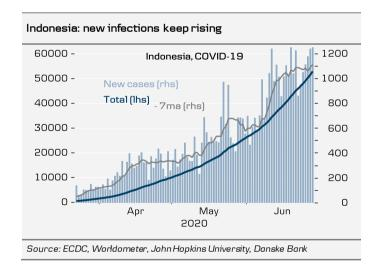








Source: ECDC, Worldometer, John Hopkins University, Danske Bank



#### Peru: new infections coming down 300000 -- 9000 Peru, COVID-19 - 8000 250000 -Total (lhs) 7000 New cases (rhs) 200000 -- 6000 5000 - 7ma (rhs) 150000 -4000 100000 -3000 2000 50000 -1000 0 -

Source: ECDC, Worldometer, John Hopkins University, Danske Bank

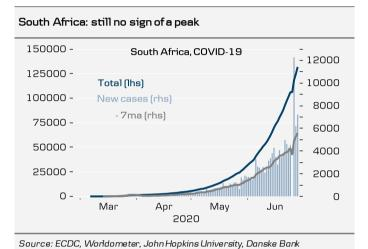
Apr

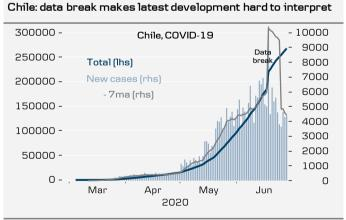
2020

May

Jun

Mar





Source: ECDC, Worldometer, John Hopkins University, Danske Bank

100000 -

0 -

Mar

#### Russia: new infections slightly lower again over past week 700000 -- 12000 Russia, COVID<sub>1</sub>19 600000 -10000 Total (lhs) 500000 -New cases (rhs) 8000 400000 -- 7ma (rhs) 6000 300000 -4000 200000 -

2000

Jun

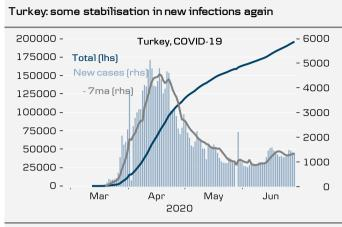
May

 $\cap$ 

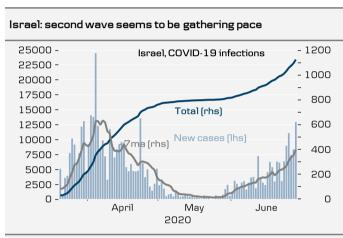
Source: ECDC, Worldometer, John Hopkins University, Danske Bank

Apr

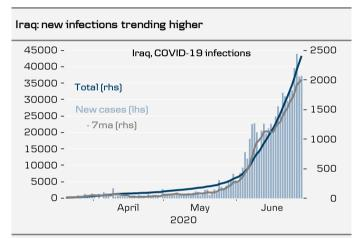
2020

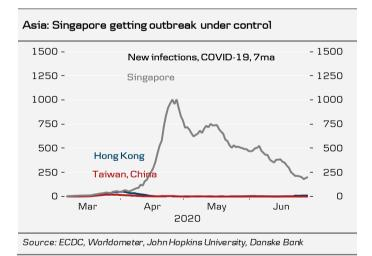


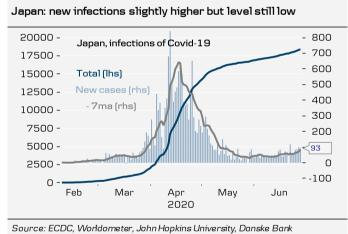
Source: ECDC, Worldometer, John Hopkins University, Danske Bank



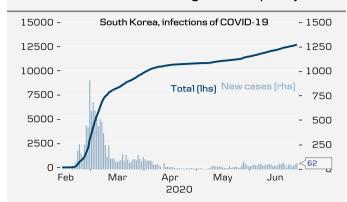
Source: ECDC, Worldometer, John Hopkins University, Danske Bank





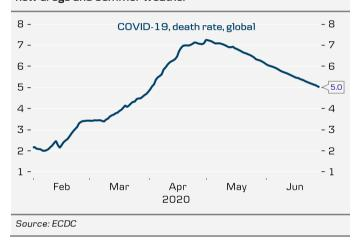


#### South Korea: new cases stabilising around 50 per day

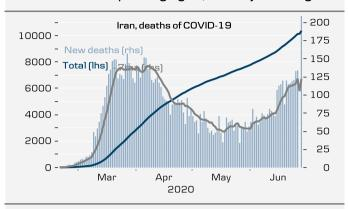


Source: ECDC, Worldometer, John Hopkins University, Danske Bank

#### Global death rate moving lower - more tests pushes it down but it could also be a reflection of lower mortality due to use of new drugs and summer weather

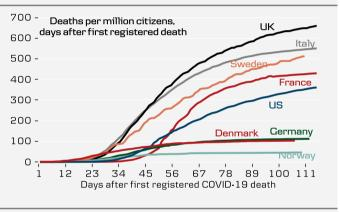


## Iran: new deaths keep moving higher, R clearly above 1again



Source: ECDC, Worldometer, John Hopkins University, Danske Bank

#### Deaths per capita across countries





#### Disclosures

This research report has been prepared by Danske Bank A/S ('Danske Bank'). The author of this research report is Mikael Olai Milhøj, Senior Analyst.

#### Analyst certification

Each research analyst responsible for the content of this research report certifies that the views expressed in the research report accurately reflect the research analyst's personal view about the financial instruments and issues covered by the research report. Each responsible research analyst further certifies that no part of the compensation of the research analyst was, is or will be, directly or indirectly, related to the specific recommendations expressed in the research report.

#### Regulation

Danske Bank is authorised and subject to regulation by the Danish Financial Supervisory Authority and is subject to the rules and regulation of the relevant regulators in all other jurisdictions where it conducts business. Danske Bank is subject to limited regulation by the Financial Conduct Authority and the Prudential Regulation Authority (UK). Details on the extent of the regulation by the Financial Conduct Authority and the Prudential Regulation Authority are available from Danske Bank on request.

Danske Bank's research reports are prepared in accordance with the recommendations of the Danish Securities Dealers Association.

#### Conflicts of interest

Danske Bank has established procedures to prevent conflicts of interest and to ensure the provision of high-quality research based on research objectivity and independence. These procedures are documented in Danske Bank's research policies. Employees within Danske Bank's Research Departments have been instructed that any request that might impair the objectivity and independence of research shall be referred to Research Management and the Compliance Department. Danske Bank's Research Departments are organised independently from, and do not report to, other business areas within Danske Bank.

Research analysts are remunerated in part based on the overall profitability of Danske Bank, which includes investment banking revenues, but do not receive bonuses or other remuneration linked to specific corporate finance or debt capital transactions.

#### Financial models and/or methodology used in this research report

Calculations and presentations in this research report are based on standard econometric tools and methodology as well as publicly available statistics for each individual security, issuer and/or country. Documentation can be obtained from the authors on request.

#### Risk warning

Major risks connected with recommendations or opinions in this research report, including as sensitivity analysis of relevant assumptions, are stated throughout the text.

#### Expected updates

Each Monday and Thursday.

#### Date of first publication

See the front page of this research report for the date of first publication.

#### General disclaimer

This research has been prepared by Danske Bank A/S. It is provided for informational purposes only and should not be considered investment, legal or tax advice. It does not constitute or form part of, and shall under no circumstances be considered as, an offer to sell or a solicitation of an offer to purchase or sell any relevant financial instruments (i.e. financial instruments mentioned herein or other financial instruments of any issuer mentioned herein and/or options, warrants, rights or other interests with respect to any such financial instruments) ('Relevant Financial Instruments').

This research report has been prepared independently and solely on the basis of publicly available information that Danske Bank A/S considers to be reliable but Danske Bank A/S has not independently verified the contents hereof While reasonable care has been taken to ensure that its contents are not untrue or misleading, no representationor warranty, express or implied, is made as to, and no reliance should be placed on, the fairness, accuracy, completeness or reasonableness of the information, opinions and projections contained in this research report and Danske Bank A/S, its affiliates and subsidiaries accept no liability whatsoever for any direct or consequential loss, including without limitation any loss of profits, arising from reliance on this research report.

The opinions expressed herein are the opinions of the research analysts and reflect their opinion as of the date hereof. These opinions are subject to change and Danske Bank A/S does not undertake to notify any recipient of this research report of any such change nor of any other changes related to the information provided in this research report.

This research report is not intended for, and may not be redistributed to, retail customers in the United Kingdom (see separate disclaimer below) and retail customers in the European Economic Area as defined by Directive 2014/65/EU.

This research report is protected by copyright and is intended solely for the designated addressee. It may not be reproduced or distributed, in whole or in part, by any recipient for any purpose without Danske Bank A/S's prior written consent.

#### Disclaimer related to distribution in the United States

This research report was created by Danske Bank A/S and is distributed in the United States by Danske Markets Inc., a U.S. registered broker-dealer and subsidiary of Danske Bank A/S, pursuant to SEC Rule 15a-6 and related interpretations issued by the U.S. Securities and Exchange Commission. The research report is intended for distribution in the United States solely to 'U.S. institutional investors' as defined in SEC Rule 15a-6. Danske Markets Inc. accepts responsibility for this research report in connection with distribution in the United States solely to 'U.S. institutional investors'

Danske Bank A/S is not subject to U.S. rules with regard to the preparation of research reports and the independence of research analysts. In addition, the research analysts of Danske Bank A/S who have prepared this research report are not registered or qualified as research analysts with the New York Stock Exchange or Financial Industry Regulatory Authority but satisfy the applicable requirements of a non-U.S. jurisdiction.

Any U.S. investor recipient of this research report who wishes to purchase or sell any Relevant Financial Instrument may do so only by contacting Danske Markets Inc. directly and should be aware that investing in non-U.S. financial instruments may entail certain risks. Financial instruments of non-U.S. issuers may not be registered with the U.S. Securities and Exchange Commission and may not be subject to the reporting and auditing standards of the U.S. Securities and Exchange Commission.

#### Disclaimer related to distribution in the United Kingdom

In the United Kingdom, this document is for distribution only to (I) persons who have professional experience in matters relating to investments falling within article 19(5) of the Financial Services and Markets Act 2000 (Financial Promotion) Order 2005 (the 'Order'); (II) high net worth entities falling within article 49(2)(a) to (d) of the Order; or (III) persons who are an elective professional client or a per se professional client under Chapter 3 of the FCA Conduct of Business Sourcebook (all such persons together being referred to as 'Relevant Persons'). In the United Kingdom, this document is directed only at Relevant Persons, and other persons should not act or rely on this document or any of its contents.

## Disclaimer related to distribution in the European Economic Area

This document is being distributed to and is directed only at persons in member states of the European Economic Area ('EEA') who are 'Qualified Investors' within the meaning of Article 2(e) of the Prospectus Regulation (Regulation (EU) 2017/1129) ('Qualified Investors'). Any person in the EEA who receives this document will be deemed to have represented and agreed that it is a Qualified Investor. Any such recipient will also be deemed to have represented and agreed that it has not received this document on behalf of persons in the EEA other than Qualified Investors or persons in the UK and member states (where equivalent legislation exists) for whom the investor has authority to make decisions on a wholly discretionary basis. Danske Bank A/S will rely on the truth and accuracy of the foregoing representations and agreements. Any person in the EEA who is not a Qualified Investor should not act or rely on this document or any of its contents.

Report completed: 29 June 2020, 11:08 CEST

Report first disseminated: 29 June 2020, 13:00 CEST