03 February 2025

Research Global

Trump fires first salvo in multifront trade war

- Trump fired the first shot in a multifront trade war on Saturday when tariffs on Mexico, Canada and China became a reality.
- The tariffs are linked to border security and thus could be removed or reduced
 following negotiations. However, there is also a risk we see a tit-for-tat escalation
 in the short term. We also expect to see more tariffs on China later this year and
 that EU and possibly other countries will be hit as well before long.
- US growth may take a moderate short-term hit but fiscal easing keeps the medium term outlook broadly unchanged for now. Inflation will see a modest one-off impulse.
- The biggest impact for now may be the uncertainty the global economy is faced with, and supply chain planning for businesses have only become more tricky.

What happened?

Donald Trump announced 25% tariffs covering all goods imports from Mexico and Canada, although energy imports from the latter will face only a 10% rate. In addition, Chinese tariff rates will be increased by 10%-points. The tariff changes will take effect from Tuesday 4th of February. While Trump had warned of the tariffs already in December, markets were not convinced and Polymarket only had a 25% probability of tariffs on Mexico and Canada before March. Hence, we saw a quite big market reaction with USD strengthening and US equity futures losing 3% from the peak on Friday.

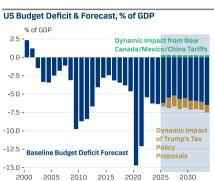
Canada has already announced 25% counter-tariffs on CAD155bn of imports from the US, which cover roughly 1/3 of the trade. Tariffs on goods worth CAD30bn will take effect on the same day as the US measures, while the rest will be enacted 21 days later. At the time of writing, Mexico has not yet announced counter-measures of its own, but *planning is reportedly under way*. China has stated it will take "necessary counter-measures" but without specifying details.

Impact on US economy to be moderate for now

On conventional basis, the new tariffs are expected to increase US public revenues by USD110-120bn per year according to *Tax Foundation*. This is equal to fiscal tightening of 0.3-0.4% of GDP, and excluding any impact from counter-measures, Tax Foundation estimates the negative impact on real GDP at 0.4%. Canada's counter-tariffs will add a further modest headwind to growth but note that while US accounts for nearly 75% of Canadian exports, Canada accounts for only around 16% of US exports.

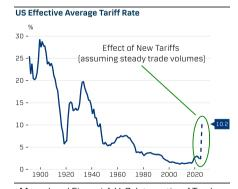
The fiscal tightening effect will most likely be counteracted by Republicans' planned easing to domestic taxation, even if we still know very little about its exact details. The *Penn-Wharton Budget Model* estimated earlier that Trump's campaign proposals could end up widening public deficits by more than USD600bn per year from 2027 onwards, with

Chart 1:Trump's easier domestic tax policies will likely counteract the tightening effect of tariffs announced so far



Sources: Macrobond Financial, Congressional Budget Office (CBO), Penn-Wharton Budget Model, Tax Foundation

Chart 2: The new tariffs will have a much more broad-based impact than Trump's 1 st term measures



Macrobond Financial, U. S. International Trade Commission

Senior Analyst

Antti Ilvonen +358 445 180 297 antti.ilvonen@danskebank.com

Chief Analyst

Allan von Mehren +45 41950152 alvo@danskebank.dk

majority of the increased spending coming from extensions to income tax cuts from the Tax Cuts and Jobs Act. We discussed the complicated interplay of funding domestic tax easing with import tariffs earlier in Reading the Markets USD - How much of an impact will a fiscal hawk have? 26 November.

Combining the two estimates with dynamic effects on growth and the Congressional Budget Office's (CBO) latest baseline budget forecast, 2025 deficit is still estimated to land at 6.4% of GDP – very close to 2024 levels. In other words, overall fiscal policy stance remains expansionary, and from 2026 onwards, deficits are set to continue widening (chart 1). US consumers might experience a negative 'shock' to their purchasing power in the near-term (3-9M horizon) but we do not think the tariffs announced so far have materially affected the medium-term macro outlook for the US (1-3y horizon).

The tariffs are significantly more broad-based than the measures implemented during Trump's first term. So far, China has been hit with the broadest measures, but Fitch has estimated that even they have covered only 60% of goods imports. If the measures are implemented without exceptions, the average effective tariff rate on all imports could. increase all the way to 10.2% (from 2.4%, chart 2) – the highest level since WW2. China, Mexico and Canada have made up around 45% of total US goods imports. In reality, lower trade volumes, some exceptions and re-routing of trade could moderate the impact on effective average tariff rate.

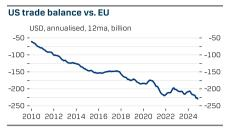
Goods imports make up around 9% of US private consumption according to SF Fed. This means the theoretical direct impact on consumer prices would be only around 0.7%. The depreciation of foreign currencies (CAD -8% vis-à-vis USD since early October, MXN -9.5%, CNY -3.3%) and importers absorbing part of the tariffs into their margins will moderate the impact on inflation even further. We doubt the changes will derail the Fed, as participants have flagged they are willing to see through one-off increases in prices.

More tariff shots to be fired

Trump has also threatened tariffs against the EU and said again vesterday it could come soon. Looking at changes in US trade balances since 2018, EU has been one of the economies with the largest widening in trade deficit (Chart 3). Countries such as South Korea and Vietnam, which have also seen sharply rising surpluses could also be in scope for higher tariffs. For markets and the economy in general, the most negative scenario would likely be the implementation of broad universal tariffs, which would apply to nearly all imports. The idea has been floated by Trump himself but also by the Treasury Secretary Scott Bessent (see FT). From the perspective of competitiveness of European exports though, universal tariffs might have a less negative impact than measures targeted at only EU specifically. The increased uncertainty adds a headwind to Europe, though, but while the trade wars may have come sooner than expected we have factored higher tariffs into our forecasts already. The negative effects will partly be compensated by more monetary policy easing by the ECB than otherwise might have been the case as well as currency depreciations vis-à-vis the USD.

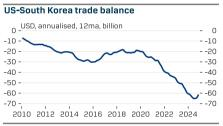
Facing multiple trade wars is a bit of a nightmare from a supply chain management point of view. Many companies have invested in production and sourcing in Mexico as well as Vietnam but Trump's tariff crusade makes it difficult to predict where the next round of tariffs may hit.

Chart 3: The rising EU trade surplus with the US to trigger tariffs



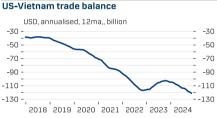
Macrobond Financial, U. S. International Trade

Chart 4: South Korea...



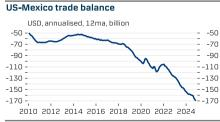
Macrobond Financial, U.S. International Trade Commission

Chart 5: ... and Vietnam also in scope for possible tariffs



Macrobond Financial, U.S. International Trade Commission

Chart 6: Mexico became the bridge to the US after trade war 1.0.



Source: Macmbond Financial US Census Bureau



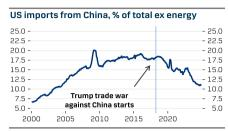
10% tariff on China is not the final shot

Trump's first tariff shot on China of 10% is purely related to Fentanyl and referred to as "leverage to ensure American's safety". It thus seems negotiable and could be removed if China clamps down harder on fentanyl trade. Also, a 10% tariff should be manageable for China, although of course a slight negative for growth. China's foreign ministry has said it will take "necessary countermeasures and bring the case for WTO, but they will likely be cautious not to trigger further tit-for-tat escalation.

However, more tariffs are likely to come at a later stage. As we outlined in *China Headlines* - Tariff limbo, waiting for US trade study on 1 April, 24 January, Trump in early January launched a number of trade studies that has a deadline on 1 April, which among other things is likely to conclude that China did not live up to the phase one trade deal made with Trump back in January 2020. It is also set to conclude China's is using unfair subsidies that justifies US putting up a higher tariff wall.

Our baseline scenario as we outlined in Research China – a bumpy recovery in the making, 4 December 2024, is that the average tariff rate will increase to 40% from now around 22-23% (after the 10% increase on Saturday). We expect rates to gradually be ratcheted up as part of a negotiation tactic but to ultimately stay permanently higher as China will struggle to meet US demand. As a consequence we shaved off 1/2% points of our GDP growth forecast from 5.2% to 4.7% for 2025. The impact is mitigated by an expected depreciation of the renminbi in reaction to the tariff towards 7.60 or USD/CNY. Since Thursday we already saw a sharp move higher in USD/CNH from 7.26 to 7.35 confirming that higher tariffs will drive a weaker renminbi and reduce some of the tariff impact, as was the case in the first trade war in 2018-19.

Chart 7: US imports from China reduced as trade rerouted to not least Mexico and Vietnam



Source: Macrobond Financial, US Census Bureau

Disclosure and disclaimer

The following disclaimer and disclosure apply to all communication as such, though for the parts that refer to the term "investment recommendation", the disclaimer and disclosure are only applicable as far as the communication falls under the definition in Regulation (EU)No 596/2014. This communication has been prepared by personnel in the LC&I Sales & Trading departments or non-independent Research departments of Danske Bank A/S. The views set forward in this communication may differ from views or opinions in other departments of Danske Bank A/S. It constitutes a short-term view and is subject to change and Danske Bank A/S does not undertake to notify any recipient of this communication of any such change. Details of the producer's previous investment recommendations on the relevant financial instrument and all previous investment recommendations made in the past 12 months by the producer will be available upon request.

LC&I's Sales & Trading departments' or non-independent Research departments' personnel are not independent research analysts, and this communication is not intended to constitute "investment research" as that term is defined by applicable regulations. This communication has as such not been prepared in accordance with the legal requirements designed to promote the independence of investment research and is not subject to any prohibition on dealing ahead of the dissemination of the communication. The personnel in LC&I's Sales & Trading departments or non-independent Research departments may be remunerated based on investment banking revenues. Danske Bank A/S may hold a position or act as market maker in any financial instrument discussed herein. Prices and availability are indicative and may change without notice.

This communication is provided for informational purposes only and should not be considered investment, legal or tax advice. It does not constitute or form part of, and shall under no circumstances be considered as, an offer to sell or a solicitation of an offer to purchase or sell any relevant financial instruments. Danske Bank A/S is not acting as an advisor, fiduciary or agent. Recipients of this communication should obtain advice based on their own individual circumstances from their own tax, financial, legal and other advisors about the risks and merits of any transaction before making an investment decision, and only make such decisions on the basis of the investor's own objectives, experience and resources.

This communication has been prepared independently and solely on the basis of available information that Danske Bank A/S considers to be reliable, but Danske Bank A/S has not independently verified the contents hereof. While reasonable care has been taken to ensure that its contents are not untrue or misleading, no representation or warranty, express or implied, is made as to and no reliance should be placed on the fairness, accuracy, completeness or reasonableness of the information, opinions and projections contained in this communication and Danske Bank A/S, its affiliates and subsidiaries accept no liability whatsoever for any direct or consequential loss, including without limitation any loss of profits, arising from reliance on this communication.

For current disclosures of Danske Bank A/S' interests and potential conflicts of interest regarding issuers and financial instruments subject of investment recommendations please refer to the following webpage: https://danskeci.com/ci/research/disclosures-and-disclaimers.

Please note that while information on the great majority of relevant issuers and financial instruments are contained on this website, it may not contain information on all relevant issuers and financial instruments. The absence of information on any relevant issuer or financial instrument should not be seen as an indication that Danske Bank A/S does not have any interests or potential conflicts of interest on the issuer or financial instrument. Please contact your Danske Bank A/S representative for information regarding any issuer subject of investment recommendation that is not mentioned on https://danskeci.com/ci/research/disclosures-and-disclaimers.

Danske Bank A/S is authorised and subject to regulation by the Danish Financial Supervisory Authority and is subject to the rules and regulation of the relevant regulators in all other jurisdictions where it conducts business. Danske Bank A/S is subject to limited regulation by the Financial Conduct Authority and the Prudential Regulation Authority (UK). Details on the extent of the regulation by the Financial Conduct Authority and the Prudential Regulation Authority are available from Danske Bank A/S on request.

This communication is protected by copyright and is intended solely for the designated addressee. It may not be reproduced or distributed, in whole or in part, by any recipient for any purpose without Danske Bank A/S' prior written consent.

Disclaimer related to distribution in the United Kingdom

In the United Kingdom, this communication is for distribution only to (I) persons who have professional experience in matters relating to investments falling within article 19(5) of the Financial Services and Markets Act 2000 (Financial Promotion) Order 2005 (the 'Order'); (II) high net worth entities falling within article 49(2)(a) to (d) of the Order; or (III) persons who are an elective professional client or a per se professional client under Chapter 3 of the FCA Conduct of Business Sourcebook (all such persons together being referred to as 'Relevant Persons'). In the United Kingdom, this document is directed only at Relevant Persons, and other persons should not act or rely on this document or any of its contents.

Disclaimer related to distribution in the European Economic Area

This communication is being distributed to and is directed only at persons in member states of the European Economic Area ('EEA') who are 'Qualified Investors' within the meaning of Article 2(e) of the Prospectus

Regulation (Regulation (EU) 2017/1129) ('Qualified Investors'). Any person in the EEA who receives this document will be deemed to have represented and agreed that it is a Qualified Investor. Any such recipient will also be deemed to have represented and agreed that it has not received this document on behalf of persons in the EEA other than Qualified Investors or persons in the UK and member states (where equivalent legislation exists) for whom the investor has authority to make decisions on a wholly discretionary basis. Danske Bank A/Swill rely on the truth and accuracy of the foregoing representations and agreements. Any person in the EEA who is not a Qualified Investor should not act or rely on this document or any of its contents.

Disclaimer related to distribution in the United States

This communication was created by Danske Bank A/S and is distributed in the United States by Danske Markets Inc., a U.S. registered broker-dealer and subsidiary of Danske Bank A/S, pursuant to SEC Rule 15a-6 and related interpretations issued by the U.S. Securities and Exchange Commission. The communication is intended for distribution in the United States solely to 'U.S. institutional investors' as defined in SEC Rule 15a-6. Danske Markets Inc. accepts responsibility for this investment recommendation in connection with distribution in the United States solely to 'U.S. institutional investors'.

Any U.S. investor recipient of this communication who wishes to purchase or sell any Relevant Financial Instrument may do so only by contacting Danske Markets Inc. directly and should be aware that investing in non-U.S. financial instruments may entail certain risks. Financial instruments of non-U.S. issuers may not be registered with the U.S. Securities and Exchange Commission and may not be subject to the reporting and auditing standards of the U.S. Securities and Exchange Commission.

This communication is for the general information of our clients and is a 'solicitation' only as that term is used within CFTC Rule 23.605 promulgated under the U.S. Commodity Exchange Act. Unless otherwise expressly indicated, this communication does not take into account the investment objectives or financial situation of any particular person.

Report completed: 03 February 2025 at 15.00 Report disseminated: 03 February 2025 at 15:15 CET