3 November 2023

Research US

Bond yields headed lower towards 2024

- Bond market outlook remains blurred by high issuance, debt sustainability
 worries as well as uncertainty over economic outlook and inflation. We continue
 to forecast lower long-end yields, but less than previously.
- We see 10y UST yield at 4.20% in 12M horizon (from 3.70%). We also revise up our US GDP forecast to 2.4% for 2023 (from 2.1%) and 1.1% for 2024 (from 0.9%), reflecting stronger realized data but still weak outlook.

10Y UST yields have generally traded in the 4.80-5.00% range over the past weeks, but broke below the recent range following the November FOMC Meeting. Yields remain caught in crosswinds stemming from data, market dynamics and monetary policy.

On the latter, Powell struck a rather balanced tone at the press conference following yesterday's FOMC meeting, emphasising that the committee sees progress on inflation/labour market data but is not yet convinced that financial conditions are sufficiently restrictive. Wage growth remains elevated, excess labour demand is still present and growth continues to surprise to the upside. The 'high for longer' narrative has clearly been adopted by markets, which is visible in the noticeable staple pricing of the SOFR forward curve to bottom at a level above 4% in 2025 (see right-hand chart).

Dire deficit outlook justifies a higher Term Premium

Apart from data and monetary policy, bond markets remain highly impacted by supply/demand dynamics encapsulated in the move up in the Term Premium since the summer (see right-hand chart). The US debt outlook is in centre of these discussions, after the Treasury's sizeable upward revision of expected issuance in August. However, recent announcements on issuance have brought some calm to markets.

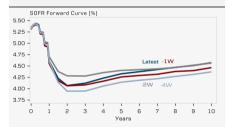
Earlier this week, the Treasury lowered its expected issuance for the remainder of the year, while signalling that the cash buffer (TGA) is now sufficiently refilled after being drained in the lead up to the debt ceiling resolution in June. According to the Quarterly Refunding Statement out Wednesday, issuance for the remainder of the year will mainly pick up at the belly of curve, while selling in the long-end will decline marginally in December and January. A continued high share of T-Bills in the issuance profile indicates, that the short end will continue to bear a significant share of US deficit burden. Markets had clearly feared a more significant amount of duration to accommodate in the short run.

On the demand side, investors still seems cautious to take on more duration risk in the current situation. Powell mentioned in his speech at The Economic Club of New York earlier this month that the FOMC is looking at the current positive bond/equity correlation as a potential driver of Term Premia. Bonds have become less useful for hedging risk. Bonds and equities share a common exposure to inflation, and historically the two have correlated positively in decades characterized by elevated price pressures as the 1970s and 1980s (see chart below on page 2). As economic growth slows and inflationary risks dampen, the positive correlation will likely recede gradually from here.

Our recent work discussing US yield outlook

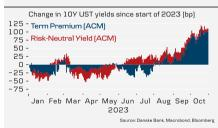
- November FOMC Meeting: Fed review: Still on track, 1 November.
- Term premium: Research US -Yields not bound to remain high for long, 5 October
- Neutral rate & Productivity:
 Research US Could investment
 boom pave the way for a soft
 landing?22 August

Forward curve remains quite staple



Source: Macrobond and Danske Bank

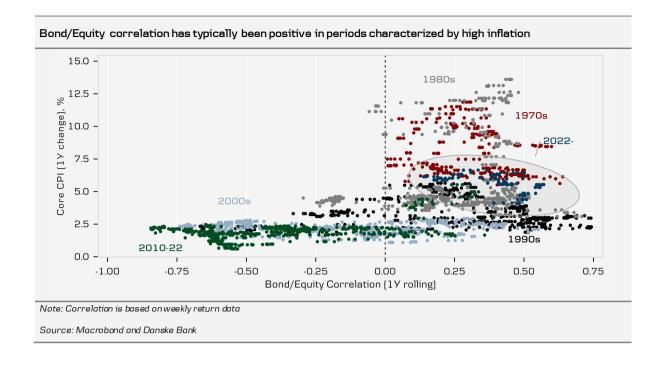
Term Premia have moved up strongly



Source: Macrobond and Danske Bank

Director, Rates Strategy Frederik Romedahl +45 28 90 84 21 frpg@dapskebank dk

Analyst, US Macro
Antti Ilvonen
+358 445 180 297
antti.ilvonen@danskebank.com



Balancing short-term policies with long-term risks

No matter if you see the latest rise in yields driven primarily by demand or supply factors, we like to emphasize that the two are closely interlinked. Stance of US fiscal policy remains relatively loose, which is likely counteracting some of the tightening impact of monetary policy. When looking at credit growth in USD terms, growth in public debt is more than compensating for the slowdown in private bank lending growth. Public investments have been a key component of GDP growth over the past year, while the IRA and the CHIPS & Science act have provided a significant boost to private investments.

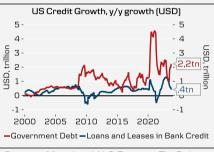
The Fed is facing a challenging balancing act, as fiscal policy is both supporting economy's resilience, but also fuelling debt sustainability concerns, which in turn are tightening financial conditions for the private sector.

Over the very long term, US debt-to-GDP is set to reach 180% by 2053 in the CBO's latest long-term projections and 566% by 2097 according to the Treasury. Compared to countries like Japan or Italy, which have much higher debt-to-GDP ratios today, the main challen ge the US is facing relates to the high level of structural primary deficits.

With market pricing positive real interest rates far into the foreseeable future, interest outlays are set to become the clear main driver of US deficits already over the next decade. Authorities are facing growing pressure to address rising health care and social security costs, which will be the main driver of the primary deficit, but the task will be politically difficult, especially if the economy returns to a weaker growth path over coming years.

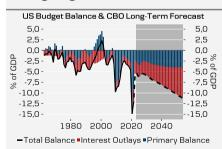
This also means that higher interest rates have overtaken short-term fiscal policy as the main driver of the debt sustainability worries. We estimate that a 1%-point rise in financing costs over the CBO's baseline would lift the 2053 debt-to-GDP forecast to 210%. US Treasuries still enjoy a high level of structural demand, but the evident risk of higher yields becoming a self-fulfilling prophecy could explain some of the rise in term premium.

Monetary policy has tightened, but fiscal policy is pulling the other way



Sources: Macrobond, U. S. Treasury, The Fed

Interest outlays are increasingly driving budget deficits



Sources: Macrobond, U. S. CBO



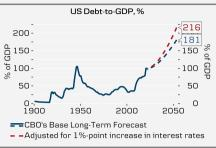
We expect long rates to decline, but less than previously

Powell mentioned on the meeting earlier this week, that the FOMC is closely watching the rise in long rates and the implications for financial conditions. To have an impact on monetary policy, the move needs to 1) be driven by a higher term premium (which it according to Powell seems to be) and 2) be persistent. Simply put, a persistently higher Term Premium should be countered by monetary policy, assuming that financial conditions are to remain unchanged. Nothing indicates an intention from the FOMC to achieve additional tightening, and as long as that is the case, the markedly higher Term Premium should eventually increase the probability of monetary policy turning softer in H1/2024.

Reflecting stronger-than-anticipated private consumption and ongoing lift from fiscal policies, we revise up our US GDP forecasts to 2.4% for 2023 (from 2.1%) and 1.1% for 2024 (from 0.9%). But as we still expect consumption growth to cool towards winter and as tighter financial conditions gradually weigh on investment activity, the forecast profile still includes a clear slowdown towards H1 2024.

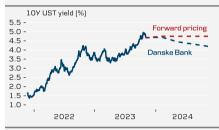
We still pencil in a downward trending profile for long UST yields over the coming year, though with a higher level expected on a 12M horizon compared to our September forecast. We expect the 10Y UST yield to decline by 70bp to 4.20% (previously 3.70%), as inflationary pressures soften and Fed initiates its cutting cycle. The upward revision is mainly an effect of a higher Term Premium, which we expect to prove stickier than the pricing of policy rates remaining 'high forever'.

US debt-to-GDP outlook highly sensitive to interest rate level



Sources: Macrobond, U. S. CBO

We expect long yields to decline gradually over the next 12M



Source: Macrobond and Danske Bank



Disclosures

This research report has been prepared by Danske Bank A/S ('Danske Bank'). The authors of this research report are Frederik Romedahl Poulsen, Director and Antti Ilvonen, Analyst

Analyst certification

Each research analyst responsible for the content of this research report certifies that the views expressed in the research report accurately reflect the research analyst's personal view about the financial instruments and issues covered by the research report. Each responsible research analyst further certifies that no part of the compensation of the research analyst was, is or will be, directly or indirectly, related to the specific recommendations expressed in the research report.

Regulation

Danske Bank is authorised and regulated by the Danish Financial Services Authority (Finanstilsynet). Danske Bank is authorised by the Prudential Regulation Authority in the UK. Subject to regulation by the Financial Conduct Authority and limited regulation by the Prudential Regulation Authority. Details about the extent of our regulation by the Prudential Regulation Authority are available fromus on request.

Danske Bank's research reports are prepared in accordance with the recommendations of Capital Market Denmark.

Conflicts of interest

Danske Bank has established procedures to prevent conflicts of interest and to ensure the provision of high-quality research based on research objectivity and independence. These procedures are documented in Danske Bank's research policies. Employees within Danske Bank's Research Departments have been instructed that any request that might impair the objectivity and independence of research shall be referred to Research Management and the Compliance Department. Danske Bank's Research Departments are organised independently from, and do not report to, other business areas within Danske Bank.

Research analysts are remunerated in part based on the overall profitability of Danske Bank, which includes investment banking revenues, but do not receive bonuses or other remuneration linked to specific corporate finance or debt capital transactions.

Financial models and/or methodology used in this research report

Calculations and presentations in this research report are based on standard econometric tools and methodology as well as publicly available statistics for each individual security, issuer and/or country. Documentation can be obtained from the authors on request.

Risk warning

Major risks connected with recommendations or opinions in this research report, including as sensitivity analysis of relevant assumptions, are stated throughout the text.

Expected updates

Ad hoc

Date of first publication

See the front page of this research report for the date of first publication.

General disclaimer

This research has been prepared by Danske Bank A/S. It is provided for informational purposes only and should not be considered investment, legal or tax advice. It does not constitute or form part of, and shall under no circumstances be considered as, an offer to sell or a solicitation of an offer to purchase or sell any relevant financial instruments (i.e. financial instruments mentioned herein or other financial instruments of any issuer mentioned herein and/or options, warrants, rights or other interests with respect to any such financial instruments) ('Relevant Financial Instruments').

This research report has been prepared independently and solely on the basis of publicly available information that Danske Bank A/S considers to be reliable but Danske Bank A/S has not independently verified the contents hereof While reasonable care has been taken to ensure that its contents are not untrue or misleading, no representationor warranty, express or implied, is made as to, and no reliance should be placed on, the fairness, accuracy, completeness or reasonableness of the information, opinions and projections contained in this research report and Danske Bank A/S, its affiliates and subsidiaries accept no liability whatsoever for any direct or consequential loss, including without limitation any loss of profits, arising from reliance on this research report.

The opinions expressed herein are the opinions of the research analysts and reflect their opinion as of the date hereof. These opinions are subject to change and Danske Bank A/S does not undertake to notify any recipient of this research report of any such change nor of any other changes related to the information provided in this research report.

This research report is not intended for, and may not be redistributed to, retail customers in the United Kingdom (see separate disclaimer below) and retail customers in the European Economic Area as defined by Directive 2014/65/EU.



This research report is protected by copyright and is intended solely for the designated addressee. It may not be reproduced or distributed, in whole or in part, by any recipient for any purpose without Danske Bank A/S's prior written consent.

Disclaimer related to distribution in the United States

This research report was created by Danske Bank A/S and is distributed in the United States by Danske Markets Inc., a U.S. registered broker-dealer and subsidiary of Danske Bank A/S, pursuant to SEC Rule 15a-6 and related interpretations issued by the U.S. Securities and Exchange Commission. The research report is intended for distribution in the United States solely to 'U.S. institutional investors' as defined in SEC Rule 15a-6. Danske Markets Inc. accepts responsibility for this research report in connection with distribution in the United States solely to 'U.S. institutional investors'.

Danske Bank A/S is not subject to U.S. rules with regard to the preparation of research reports and the independence of research analysts. In addition, the research analysts of Danske Bank A/S who have prepared this research report are not registered or qualified as research analysts with the New York Stock Exchange or Financial Industry Regulatory Authority but satisfy the applicable requirements of a non-U.S. jurisdiction.

Any U.S. investor recipient of this research report who wishes to purchase or sell any Relevant Financial Instrument may do so only by contacting Danske Markets Inc. directly and should be aware that investing in non-U.S. financial instruments may entail certain risks. Financial instruments of non-U.S. issuers may not be registered with the U.S. Securities and Exchange Commission and may not be subject to the reporting and auditing standards of the U.S. Securities and Exchange Commission.

Disclaimer related to distribution in the United Kingdom

In the United Kingdom, this document is for distribution only to (I) persons who have professional experience in matters relating to investments falling within article 19(5) of the Financial Services and Markets Act 2000 (Financial Promotion) Order 2005 (the 'Order'); (II) high net worth entities falling within article 49(2)(a) to (d) of the Order; or (III) persons who are an elective professional client or a per se professional client under Chapter 3 of the FCA Conduct of Business Sourcebook (all such persons together being referred to as 'Relevant Persons'). In the United Kingdom, this document is directed only at Relevant Persons, and other persons should not act or rely on this document or any ofits contents.

Disclaimer related to distribution in the European Economic Area

This document is being distributed to and is directed only at persons in member states of the European Economic Area ('EEA') who are 'Qualified Investors' within the meaning of Article 2(e) of the Prospectus Regulation (Regulation (EU) 2017/1129) ('Qualified Investors'). Any person in the EEA who receives this document will be deemed to have represented and agreed that it is a Qualified Investor. Any such recipient will also be deemed to have represented and agreed that it has not received this document on behalf of persons in the EEA other than Qualified Investors or persons in the UK and member states (where equivalent legislation exists) for whom the investor has authority to make decisions on a wholly discretionary basis. Danske Bank A/S will rely on the truth and accuracy of the foregoing representations and agreements. Any person in the EEA who is not a Qualified Investor should not act or rely on this document or any of its contents.

Report completed: 3 November 2023, 11:00 CET

Report first disseminated: 3 November 2023, 11:15 CET